MAPD-008957-CT0012

E-Series Surface Mount Power Divider 1-2700 MHz

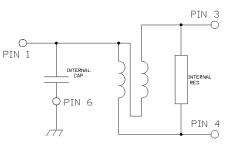
Features

- 2 Way 50Ohm •
- Surface Mount •
- 0 Degree •
- Broad Band performance •

Description

MAPD-008957-CT0012 is a RoHS compliant 2 Way 0° Power Divider in a low cost, surface mount package.





Product Image



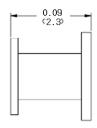
Pin Configuration

1

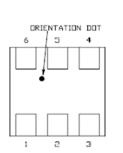
Pin No.	Function	
1	Input	
2	Not Used (GND)	
3	Output Port1	
4	Output Port2	
5	Not Used (GND)	
6	Ground	


Component Dimensions











* Dimensions are inches (millimeters) ±0.015 (0.38) unless otherwise specified.

ADVANCED: Data Sheets contain information regarding a product M/A-COM Technology Solutions is considering for development. Performance is based on target specifications, simulated results, and/or prototype measurements. Commitment to develop is not guaranteed. Solutions has under development. Performance is based on engineering tests. Specifications are typical. Mechanical outline has been fixed. Engineering samples and/or test data may be available. Commitment to produce in volume is not guaranteed.

• North America Tel: 800.366.2266 • Europe Tel: +353.21.244.6400 • India Tel: +91.80.43537383 • China Tel: +86.21.2407.1588

Visit www.macomtech.com for additional data sheets and product information.

M/A-COM Technology Solutions Inc. and its affiliates reserve the right to make changes to the product(s) or information contained herein without notice.



Rev. V2

MAPD-008957-CT0012



E-Series Surface Mount Power Divider 1-2700 MHz

Rev. V2

Electrical Specifications: $T_A = 25^{\circ}C$, $Z_0 = 50\Omega$

Parameter	Frequency (MHz)	Units	Min	Тур	Max
Insertion Loss	1 - 1800	dB	_	0.8	1.3
(Above 3dB)	1800-2700	dB		1.3	2.0
Isolation	1 - 2000	dB	9	10	20
	2000-2400	dB	13	20	30
	2400-2700	dB	10	11	—
Amplitude Balance	1 - 2500 2500-2700	dB dB	_	0.5 1.0	1.0 1.5
Phase Balance	1 - 2700	deg	_	2	8
Input Return Loss	1 - 1200	dB	9	10	
	1200-2400	dB	12	15	25
	2400-2700	dB	6	10	12
Output Return Loss	1 - 1800	dB	20	25	32
	1800-2700	dB	16	23	32

Absolute Maximum Ratings ^{1,2}

Parameter	Absolute Maximum
RF Power	250 mW
Internal Load Dissipation	50 mA
Operating Temperature	-40°C to +80°C
Storage Temperature	-55°C to +125°C

1. Exceeding any one or combination of these limits may cause permanent damage to this device.

 M/A-COM does not recommend sustained operation near these survivability limits.

ADVANCED: Data Sheets contain information regarding a product M/A-COM Technology Solutions is considering for development. Performance is based on target specifications, simulated results, and/or prototype measurements. Commitment to develop is not guaranteed. **PRELIMINARY:** Data Sheets contain information regarding a product M/A-COM Technology Solutions has under development. Performance is based on engineering tests. Specifications are typical. Mechanical outline has been fixed. Engineering samples and/or test data may be available. Commitment to produce in volume is not guaranteed. North America Tel: 800.366.2266
Europe Tel: +353.21.244.6400
India Tel: +91.80.43537383
China Tel: +86.21.2407.1588

Visit www.macomtech.com for additional data sheets and product information.

M/A-COM Technology Solutions Inc. and its affiliates reserve the right to make changes to the product(s) or information contained herein without notice.

MAPD-008957-CT0012

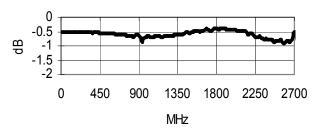


E-Series Surface Mount Power Divider 1-2700 MHz

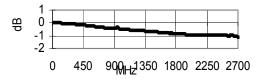
Rev. V2

Typical Performance Curves

Insertion Loss



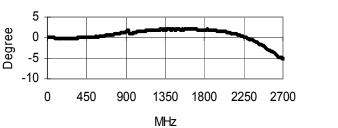
Amplitude Unbalance



Input Return Loss

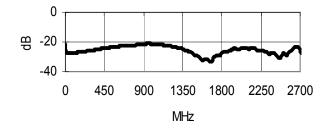
0

450



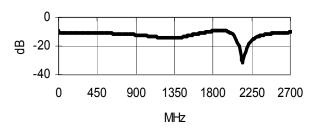
Output Return Loss

Phase Unbalance



Isolation

Вb



900H1350 1800 2250 2700

ADVANCED: Data Sheets contain information regarding a product M/A-COM Technology Solutions is considering for development. Performance is based on target specifications, simulated results, and/or prototype measurements. Commitment to develop is not guaranteed. **PRELIMINARY:** Data Sheets contain information regarding a product M/A-COM Technology Solutions has under development. Performance is based on engineering tests. Specifications are typical. Mechanical outline has been fixed. Engineering samples and/or test data may be available. Commitment to produce in volume is not guaranteed. North America Tel: 800.366.2266
Europe Tel: +353.21.244.6400
India Tel: +91.80.43537383
China Tel: +86.21.2407.1588

Visit www.macomtech.com for additional data sheets and product information.

M/A-COM Technology Solutions Inc. and its affiliates reserve the right to make changes to the product(s) or information contained herein without notice.

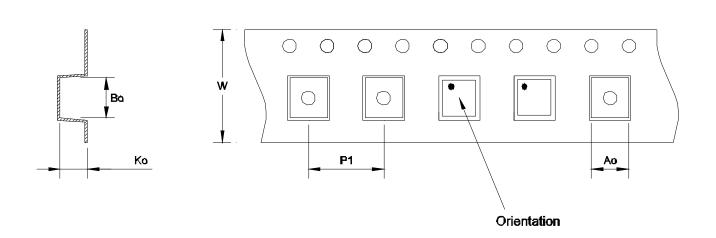


E-Series Surface Mount Power Divider 1-2700 MHz



Rev. V2

Tape & Reel Information



DIRECTION OF FEED

ltem	Dimension
Ao	4.0mm +/-0.1mm
Во	4.1mm +/-0.1mm
Ko	2.7mm +/-0.1mm
W	12.00mm +/-0.3mm
P1	8.00mm +/-0.1mm

Ordering Information

Part Number	Package
MAPD-008957-CT0012	Tape and Reel (2000 piece Reel)

ADVANCED: Data Sheets contain information regarding a product M/A-COM Technology Solutions is considering for development. Performance is based on target specifications, simulated results, and/or prototype measurements. Commitment to develop is not guaranteed. **PRELIMINARY:** Data Sheets contain information regarding a product M/A-COM Technology Solutions has under development. Performance is based on engineering tests. Specifications are typical. Mechanical outline has been fixed. Engineering samples and/or test data may be available. Commitment to produce in volume is not guaranteed. North America Tel: 800.366.2266
Europe Tel: +353.21.244.6400
India Tel: +91.80.43537383
China Tel: +86.21.2407.1588

Visit www.macomtech.com for additional data sheets and product information.

M/A-COM Technology Solutions Inc. and its affiliates reserve the right to make changes to the product(s) or information contained herein without notice.

⁴